

Performance

Reach 13.72 m Platform Height 45 ft Horizontal Outreach 24 ft 6 in. 7.47 m Up and Over Height 24 ft 10 in. 7.57 m 360 Degrees Non-Continuous Swing Platform Capacity Unrestricted 500 lb 227 kg Platform Rotator 180 Degrees Hydraulic 4 ft 1 in. Jib (450AJ Only) 1.24 m Range of Articulation 144 Degrees (+74, -70) Weiaht 450A 12.750 lb 5,783 kg 450AJ 13,250 lb 6,010 kg Max. Ground Bearing Pressure 450A 4.6 kg/cm² 65 psi 450AJ 65 psi 4.6 kg/cm² Drive Speed 2WD 3.5 mph 5.6 kmph 4WD 4.5 mph 7.2 kmph Gradeability 30% 2WD 4WD 45% Axle Oscillation 4 in. 10.16 cm Turning Radius Inside 6 ft 7 in. 2.0 m Outside 16 ft 5 in 5.0 m

Standard Specifications

Engine

Make and Model **Dual Fuel Engine** GM Vortec 3000 MPFI 82 hp 61 kW Diesel Engine Deutz D2011L03 49 hp 36.4 kW Fuel Tank Capacity 17 gal. 64 L

Tires

 Standard 33/1550 x 16.5 Superwide Optional 12 x 16.5 Lug Tread Tires Foam-Filled Tires Non-Marking Tires

Hydraulic System

 Capacity 27 gal. 102.2 L · Auxiliary Power 12V DC

Features

- 4 ft 1 in. (1.24 m) Articulating Jib (450AJ only)
- Platform 30 x 72 in. (0.76 x 1.83 m) Side Entry
- 180 Degree Hydraulic Platform Rotator
- Platform Console Machine Status Light Panel1
- 110V-AC Receptacle in the Platform
- 5 Degree Tilt Alarm/Indicator Light
- Rim Protector Lug Tread Tires
- Swing Out Engine Module

- Gull-wing Turntable Hoods
- 12V-DC Auxiliary Power
- Hourmeter
- Hydrostatic Drive
- **Proportional Controls**
- Control ADE® System
- Lifting/Tie Down Lugs
- Horn
- Oscillating Axle
- Cast Aluminum Control Box
- · Motion Alarm



Accessories & Options

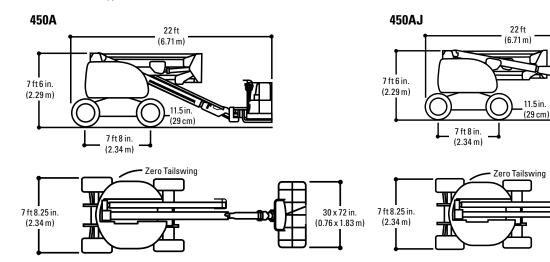
- 30 x 60 in. (0.76 x 1.52 m) Platform
- Inward Swinging Self Closing Gate
- Mesh to Top Rail—Bolt-on Aluminum
- 1/2 in. Air Line to Platform
- Soft Touch System
- AC Generator
- Flashing Amber Beacon
- 43.5 lb (19.73 kg) Propane Tank
- Cold Weather Kit²

- Hostile Environment Kit³
- Arctic Package⁴
- · Light Package
- · Platform Worklights
- · Operator Tool Tray
- Accessories
- SkyPower® Package
- SkyWelder® Package
- SkyCutter® Package
- Provides indicator lights at platform control console for system distress, low fuel,
 5 degree tilt light, and foot switch status.
 Includes battery blanket, hydraulic tank heater, block heater (Ford), glow plugs (Deutz).
- Includes boom wipers, cylinder bellows and console cover.
 Includes arctic hydraulic hoses (drive and steer only) and main boom cable, arctic hydraulic oil, extreme cold engine oil, fuel conditioner, engine block heater, battery blanket, glow plugs, hydraulic tank heater, and oversized footswitch.

Note: Some options may increase lead time, and some option combinations may not be available.

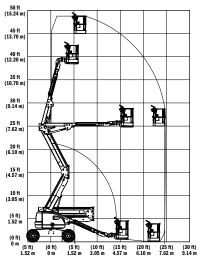
Dimensions

All dimensions are approximate.

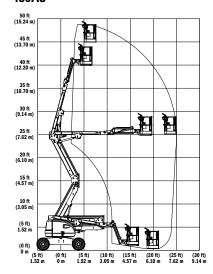


Reach Diagrams

450A



450AJ



The JLG "1 & 5" Warranty

JLG Industries, Inc. backs its products with its exclusive "1 & 5" Warranty. We provide coverage on all products for one (1) full year, and cover all specified major structural components for five (5) years. Due to continuous product improvements, we reserve the right to make specification and/or equipment changes without prior notification. This machine meets or exceeds applicable OSHA Regulations in 29 CFR 1910.67, 29 CFR 1926.453, ANSI A92.5-2006, and CSA Standard CAN3-B354.2-M82, as originally manufactured for intended applications.

Form No.: SS-450A-0107-10M Part No.: 3131117

R011309 Printed in USA



JLG Industries, Inc.

1 JLG Drive McConnellsburg, PA 17233-9533 Telephone 717-485-5161 Toll-free in US 877-JLG-LIFT Fax 717-485-6417

www.jlg.com

An Oshkosh Corporation Company

30 x 72 in.

(0.76 x 1.83 m)